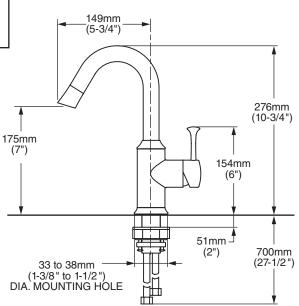
American Standard

PEKOE[™] SINGLE CONTROL BAR FAUCET WITH HI-FLOW SPOUT



MODEL NUMBER:

- □ 4332.400 Bar Faucet With Hi-Flow Spout
- □ 4332.400.F15 Bar Faucet With Hi-Flow Spout



GENERAL DESCRIPTION:

Forged brass body and brass swivel spout (150° rotation) with metal lever handle. Washerless 40mm ceramic disc valve cartridge. Brass mounting shank with brass fixation ring. Braided flexible supply hoses with 3/8" compression connectors. 2.2 gpm/8.3 L/min. maximum flow rate, 1.5 gpm/5.7 L/min, maximum flow rate for F15 models.

PRODUCT FEATURES:

Ceramic Disc Valve Cartridge: Assures smooth, precise valve control and a lifetime of drip-free, maintenance free performance.

Brass Construction: Highest quality faucet materials for durability & long life.

Memory Position Valving: Allows user to turn valve on and off at preferred temperature setting without readjusting handle position each time.

Lead Free: Faucet contains $\leq 0.25\%$ total lead content by weighted average

Choice of Finishes: Choice of Polished Chrome or Stainless Steel (PVD).

SUGGESTED SPECIFICATION:

Single control bar faucet shall feature a forged brass body, brass swivel spout and metal lever handle. Shall also feature washerless ceramic disc valve cartridge, flexible supply hoses. Fitting shall be American Standard Model # 4332.400._____.

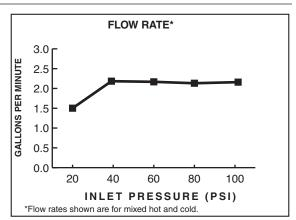
American Standard

CODES AND STANDARDS

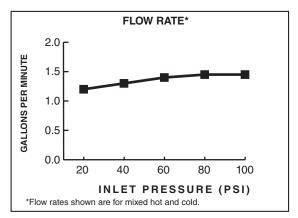
These products meet or exceed the following codes and standards:

ANSI A117.1 ASME A112.18.1 NSF 61/Section 9 & Annex G CSA B125

PEKOE[™] SINGLE CONTROL BAR FAUCET WITH HI-FLOW SPOUT



2.2 gpm/8.3 L/min. FLOW RATE



1.5 gpm/5.7 L/min. FLOW RATE

	Description	Finish Options	
Product Number		Polished Chrome	PVD Stainless Steel
		002	075
4332.400	Hi-Flow Bar Faucet - 2.2 gpm/8.3 L/min. maximum flow rate		
4332.400.F15	Hi-Flow Bar Faucet - 1.5 gpm/5.7 L/min. maximum flow rate		

[£]

Meets the American Disabilities Act Guidelines and **ANSI A117.1** Requirements for the physically challenged.